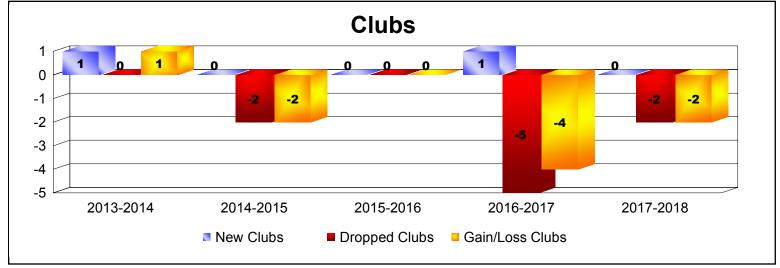
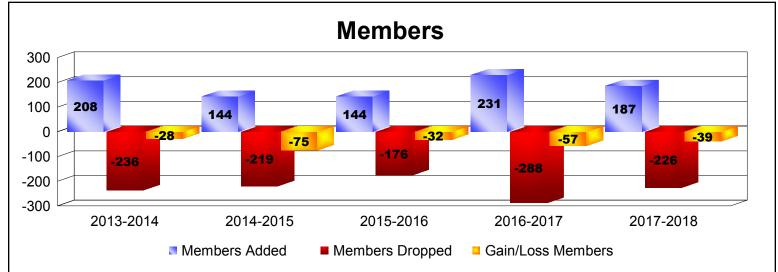
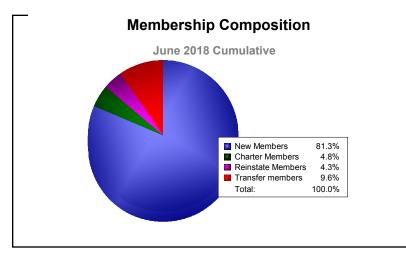
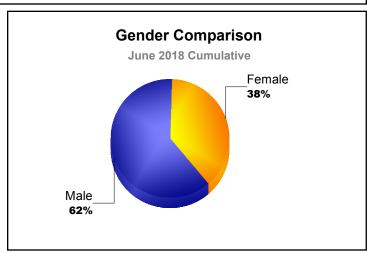
District 201N3 As of June 2018 Cumulative

Year	New Clubs	Dropped Clubs	Gain/ Loss Clubs	New Members	Charter Members	Reinstate Members	Transfer Members	Total Member Added	Total Members Dropped	Gain/ Loss Members
2013-2014	1	0	1	155	33	8	12	208	-236	-28
2014-2015	0	-2	-2	112	5	4	23	144	-219	-75
2015-2016	0	0	0	116	1	10	17	144	-176	-32
2016-2017	1	-5	-4	123	50	11	47	231	-288	-57
2017-2018	0	-2	-2	152	9	8	18	187	-226	-39
Average	0	-2	-1	132	20	8	23	183	-229	-46









MBR0065 Page 1 of 1 8/27/2018 9:22:50AM